# DECK PLANS | MARINA & RIVIERA

## SHIPS' SPECIFICATIONS


Year Built: Marina 2011; Riviera 2012 | Re-Inspiration Dates: Riviera 2019; Marina 2021 | Gross Tonnage: 66,084 | Length: 784.9 feet


Beam: 105.64 feet | Cruising Speed: 20 knots | Guest Decks: 11 | Guest Capacity (Double Occupancy): 1,250

Staff Size: 800 | Guest-to-Staff Ratio: 1.56 to 1 | Nationality of Officers: European | Country of Registry: Marshall Islands

## STATEROOM COLOUR LEGEND












## SYMBOL LEGEND

- #I# Restrooms
- E Elevator
- Launderette
- ★ Triple with Sofa Bed
- 3rd and 4th guest occupancy available upon request; 3rd guest only occupancy available upon request in Owner's Suites



## DECK 16





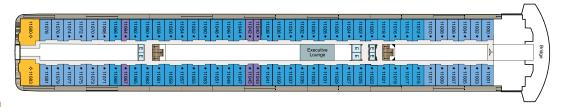
## DECK 15



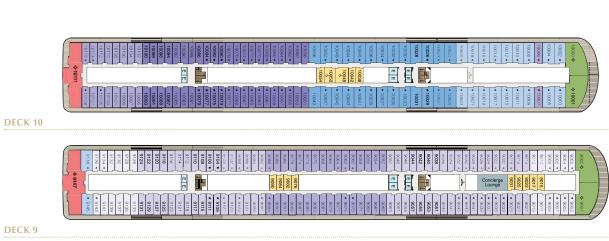
## DECK 14



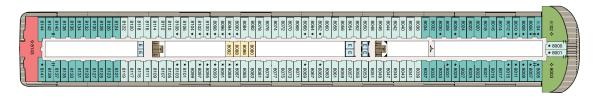
### DECK 12



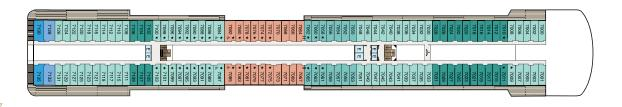
DECK 11



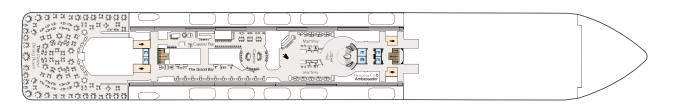
DECK 9



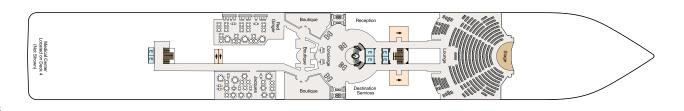
DECK 8



DECK 7



DECK 6



DECK 5

·····FORWARD AFT: